





M18SISH Software update Updated on: 12/122024

The latest **PC-Software** can be downloaded at: https://milwaukee-downloads.s3.eu-west-2.amazonaws.com/MTCam_PC_SW_v1.16%20%283%29.msi

The latest software can be downloaded here:

SMART HUB UPDATE 3.0.0.75:

https://milwaukee-downloads.s3.eu-west-2.amazonaws.com/MTCam_hub_RK3568_3_0_0_75.zip

Download, unzip the file, and copy it to a USB-Drive.

Step 1

Open USB Cage:



Enter USB-Drive into USB-A port:

⁵ Network of service center managed by a SBU 1/4





¹ No communication outside TTI SBU's and EMEA

² Importers, distributors and service providers in a country (where there is no TTI SBU management) ³ SBU's

⁴ Network of customers who sell our tools in a country, managed by TTI SBU

AFTER SALES SERVICE Service Instruction Sheet Part Number: 4000477327;





Step 3

Step 4

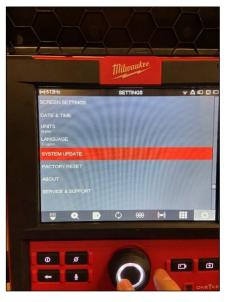
Step 5

Navigate to Settings:

Go to System Update:

Go to Control Hub:







AFTER SALES SERVICE Service Instruction Sheet Part Number: 4000477327;



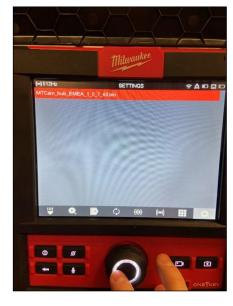


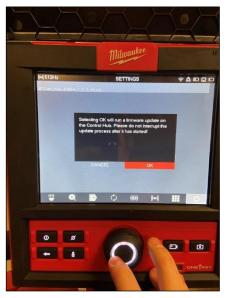
Step 6

Go to Update File:

Confirm Software Update:

Smart Hub is updating (takes 2-5 minutes)







Step 7

Step 8







Step 9

Smart Hub Restarts after Update is Complete

